

 Add: 2/F, Building D, Yonghengxin Industrial Park, No. 5, Furui Road, Fuyong Town, Shenzhen, Guangdong, China.

- 🕻 Tel: +86-0755-2792 6119 / 2792 6326
 - Email: sales@surmountor.com

Wireless Receiving Controller

SGE001-002 / SGE001-002W / SGE001-002WT

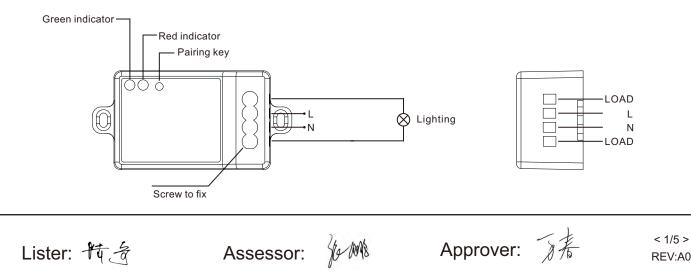
Features:

Model	SGE001-002	SGE001-002W	SGE001-002WT
Wifi	No Wifi	With Wifi	Only Wifi
Input	176-264VAC 50/60Hz		
Rated power	1000W/120VAC 2000W/220VAC		
Radio frequency	433MHz	433MHz/2.4GHz	2.4GHz
Static power	<0.3W <0.8W		
Control distance	20m (indoor), 80m (outdoor)		
Number of emitters	8pcs		
Working lifetime	≥200, 000 times		
Working temperature	−20°C to +55°C		

About SGE001-002 series wireless receiver:

SGE001-002 series wireless receiver need to be used with wireless kinetic energy switch. Control the light on and off. Able to pair with many key switch SGE001-001s, flexible control, easy to be installed with a small-size design. The products use a TUV-certified relay as an output control, with a long life. In a control system, it can be freely combined into one switch and one receiver as need. One switch with many receivers, one receiver with many switches. WIFI control function is added to the SGE001-002W/SGE001-002WT. Smart control can be achieved through third-party terminals such as mobile phones and smart speakers (Google Home, Amazon Echo, TmallGenie, etc). For example, voice control, according to weather, equipment, time and other conditions, perform automatic control.

Wiring diagram:



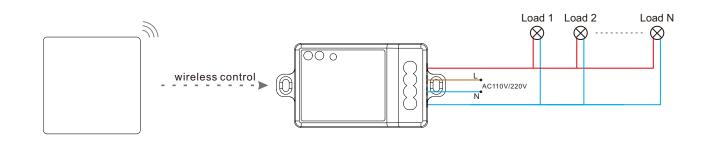


- 🕻 Tel: +86-0755-2792 6119 / 2792 6326
 - Email: sales@surmountor.com

Application: 1 2 3 4

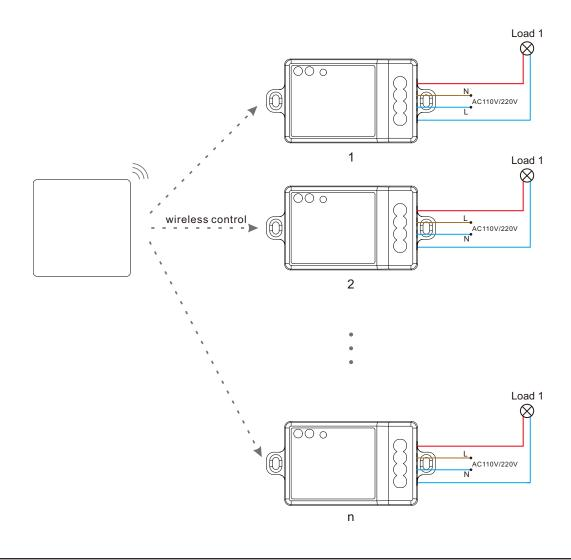
Single control

- One switch button controls one-way controller for one circuit.
- Control distance: 20m (indoor), 80m (outdoor)

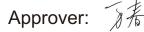


2 Master control

- One switch button controls all one-way controllers for different circuits.
- Control distance: 20m (indoor), 80m (outdoor)







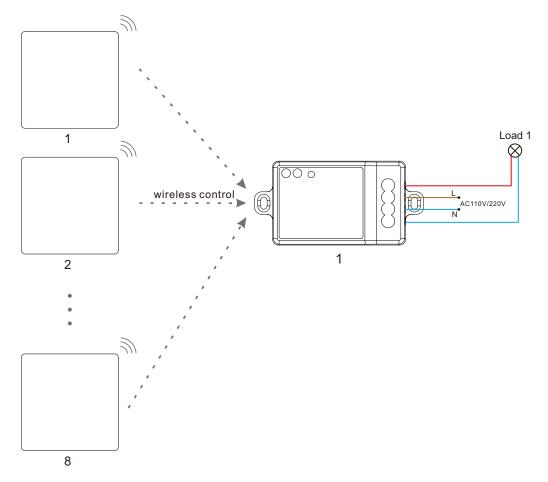




- Add: 2/F, Building D, Yonghengxin Industrial Park, No. 5, Furui Road, Fuyong Town, Shenzhen, Guangdong, China.
- 🕻 Tel: +86-0755-2792 6119 / 2792 6326
 - Email: sales@surmountor.com

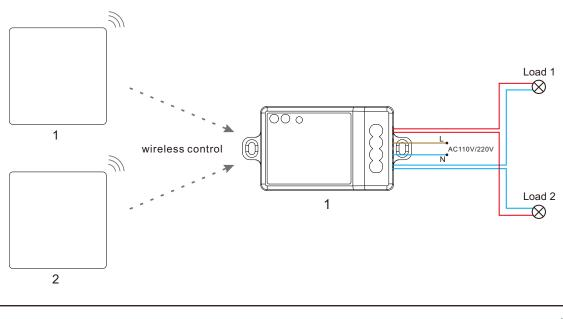
3 Double control/multi-control

- · Several switches in different places control the same one controller
- Control distance: 20m (indoor), 80m (outdoor)



Two-way control

- 2 switches can control 2 independent circuits by one 2-way controller
- Control distance: 20m (indoor), 80m (outdoor)



Lister: 백술

\$0 00018







Surmountor Lighting Co., Ltd

- Add: 2/F, Building D, Yonghengxin Industrial Park, No. 5, Furui Road, Fuyong Town, Shenzhen, Guangdong, China.
- 🕻 Tel: +86-0755-2792 6119 / 2792 6326
 - Email: sales@surmountor.com

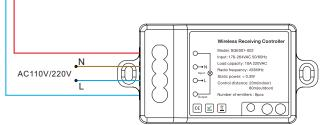
Installation:

- No need to change the original lighting equipment and wiring.
- Use the wireless kinetic switch by simple and fast matching to achieve single control, dual control, multi-control or other combination of control functions.
- Economical and practical.

Connect to lights

Connect the receiver to the power supply and the lamp

Any light fixture 🚫



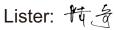
2 Pairing

a) Wireless kinetic energy switch pairing method

Start pairing Click pair key three times in a row The red indicator light is always on Pairing Click the kinetic swtiches one time when the red indicator is still on Red indicator light is off Exit pairing Click the button or wait 15 seconds Red indicator light is off Clear all pairings Click five times in a row The red indicator light flashes slowly Status Status indication Remarks
Pairing the red indicator is still on Exit pairing Click the button or wait 15 seconds Red indicator light is off Clear all pairings Click five times in a row The red indicator light flashes slowly Status Status indication Remarks
Clear all pairings Click five times in a row The red indicator light flashes slowly Status Status indication Remarks
Status Status indication Remarks
Ourses fully as inclusion and inclusion
Pairing Successful The red indicator flashes quickly for two seconds time is automatically refreshed to fifteen seconds, waiting for the next paired device
Pairing fully The red indicator flashes for 2 seconds and automatically exits the pairing mode. Maximum number of pairs is 8

b) WI-FI pairing method

Operating	Method	Status indication	Weaking Receiving Controller
Distribution network	Press and hold for five seconds until the light flashes	Green indicator light flashes	
Reset	Long press for 3 seconds	Green indicator light is off	
			Green Indicator
Working mode	Status indication of green indicator	•	
Smart mode	Fast flashing		
AP mode	Slow flash		
Internet connection	Always bright		
Network connection disconnected	Always off		







Approver:





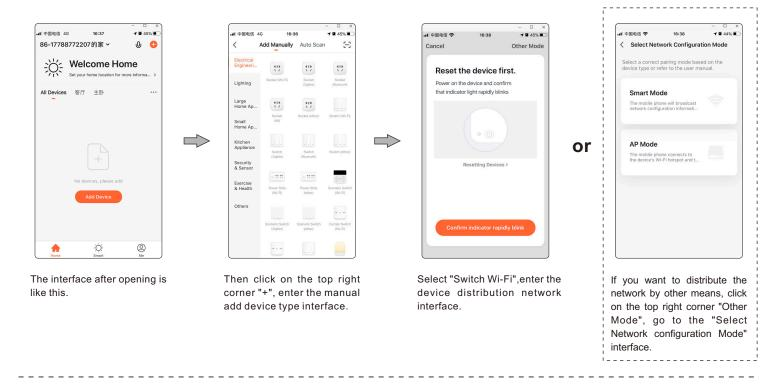


- Add: 2/F, Building D, Yonghengxin Industrial Park, No. 5, Furui Road, Fuyong Town, Shenzhen, Guangdong, China.
- 🕻 Tel: +86-0755-2792 6119 / 2792 6326
 - Email: sales@surmountor.com

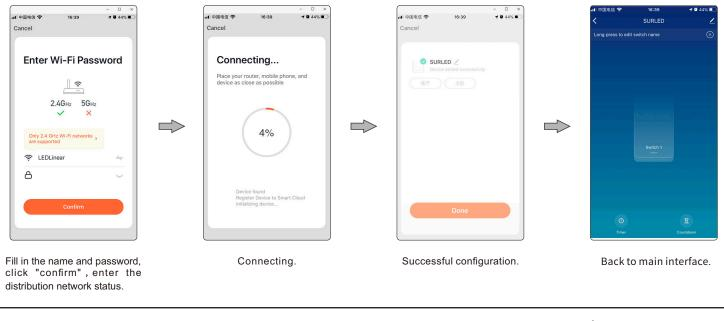
APP network:

Here's how to connect to your device for control via your mobile app. Scan the QR code at the right first and download this app "**tuya**".





The following describes the WIFI distribution network, click "Confirm indicator rapidly blink" as above picture 3, enter the WIFI account configuration interface.



Assessor:



Approver:



< 5/5 > REV:A0